L众UFEN

KARTELL BY LAUFEN



820339

Wall hanging Water Closet Bowl, rimless, washdown

Dimensions

Length: 21 7/16 inch
Width: 14 9/16 inch
Height: 13 inch

tions Weight (Lb)

250 with certification Mark "cUPC", with ASME Label 48.4 Lb

Mounting accessories included

Laufen EasyFit system M8/16" (M12), part nr. 892827



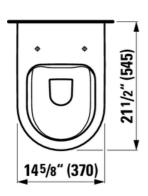
Colours and finishes

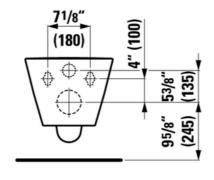


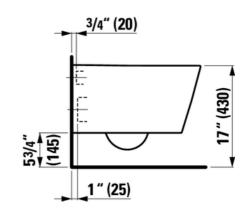
Specification text

Wall hanging Water Closet Bowl, washdown KARTELL BY LAUFEN Vitreous China
Meets or exceeds the following:
ASME A112.19.2/ ASME A112.19.14
Features:
Dual Flush 1,6/0,8 gpf; 6/3 lpf
For concealed tank
Concealed trap, concealed fixing, rimless
Fully glazed trapway, vacuum checked
Seat with cover to be ordered separately
Concealed Water Closet Tank to be ordered separately
Limited 5 year waranty

Technical drawings







LAUFEN

KARTELL BY LAUFEN



